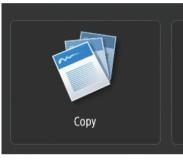
Tap your student card on the Card Reader to login



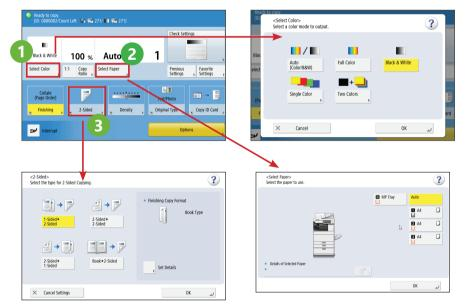
If you have forgotten your student card you can use the **AD Login** button to enter your student username and password.

ΤΟ COPY

You will be logged into the **Home Screen** where you can select **Copy**.



- Select your Print Requirement:
 Black or Colour
- Select your Paper Requirement: Paper tray/size.
- Select type of 2-sided copying



TO SCAN

You will be logged into the **Home Screen** where you can select to **Scan and Send** your document to your e-mail.



Press the **Send to myself** button.



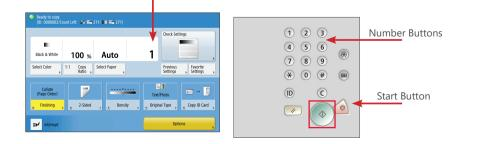
Load the documents you wish to scan and press the **green start button**.



REMEMBER

STAY LOGGED IN while the device is processing your job.

Load the documents you wish to copy. Use the **number buttons** to select the **quantity** you require and press the **green start button**.



ALL JOBS WILL BE CANCELLED if the user logs out before completion of the job.

LOG OUT WHEN YOUR JOB IS COMPLETE:

tap your card against the reader or press the ID button on the control panel or press the blue LOG OUT button





